

"TR-ROLL" POLYURETHANE WHEELS WITH CAST IRON CENTRE

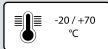














Technical features

Tyre: very thick TR-Roll polyurethane, hardness 75 Shore A, with excellent rolling resistance and elasticity and good resistance to wear and tear.

Centre: cast iron.

Hub with shielded ball bearing press-fitted in the seats obtained by precision turning on the centre; also available without bearings.

Uses

Innovative product, which combines an excellent rolling resistance with the ability to damp down vibrations and overcoming obstacles and very good performance and durability in case of heavy usages and mechanical handling at speeds up to 16 km/h. Examples of applications: mechanically handled trolleys in automotive industries, logistics,

carpentries; AGV trolleys; electrical pallet trucks.

Environments of use

Designed for industrial environments, even in in the presence of alcohols, glycols, hydrocarbons.

Not recommended in areas with organic acids and mineral acids, base solutions and saturated steam. In case of use in particularly aggressive environments, it is possible to use a protective lacker available on request.

WEAK ACIDS WEAK BASES
STRONG ACIDS STRONG BASES
WATER HYDROCARBONS
ALCOHOL SOLVENTS

For information on the compatibility of the component wheel materials with specific aggressive chemical substances, see table at page 40.

Floors

Suitable for all types of industrial floors, even outdoors. Facilitates the overcoming of obstacles.

It does not damage the floors.





Force required to push or tow a wheel

	200 kg	400 kg	600 kg	800 kg	1000 kg	1200 kg	1400 kg	1600 kg
200x50 mm	<1	2,5	4	6				
200x80 mm	<1	2	3,5	5,5				
250 mm	<1	1,5	3	5	7	9		
300 mm	<1	1	2,5	4,5	6	8	10	
400 mm	<1	<1	1	3	5,5	7	8	10

For each load and diameter, the table indicates the force (in daN) needed to push or tow a single wheel at the constant speed of 4 km/h on smooth flooring. For manual handling of a 4-wheeled trolley we recommend diameters that have values < 5 daN, for frequent handling we recommend diameters with values < 3 daN.

Fittings with brackets



Heavy-duty PT brackets with hardened ball race grooves

Maximum carrying capacity 800 daN - available diameters 200 mm Top plate fitting. Available with adjustable rear brake.



Electrowelded brackets EE MHD

Maximum carrying capacity 800 daN – available diameters 200 mm Top plate fitting. Available with adjustable rear brake.



Electrowelded brackets EE HD

Maximum carrying capacity 1400 daN – available diameters 200-300 mm Top plate fitting. Available with adjustable rear brake.



Electrowelded brackets EE EHD

Maximum carrying capacity 1700 daN – available diameters 400 mm Top plate fitting.



Electrowelded sprung loaded brackets EES MHD

Maximum carrying capacity 800 daN - available diameter 200 mm Top plate fitting. Available with adjustable front brake.

Options available to order:







"TR-ROLL" POLYURETHANE WHEELS WITH CAST IRON CENTRE



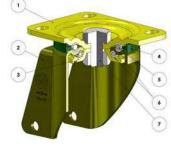
		(kg)		kg	×			•	—	Static	k 📑		6 km/h	
mm	mm	kg	COD.	kg	COD.	mm	mm.	mm	mm	daN	daN	daN	daN	
200	50	3,40	622126	3,17	624126	20	55	47	14	1000	700	800	800	
200	80	6,63	622136	6,14	624136	25	88	62	18	1200	750	900	900	
250	80	8,50	622127	8,00	624127	25	86	62	17	1600	800	1200	1200	
300	80	11,50	622128	11,00	624128	30	86	62	17	1900	850	1400	1400	
400	100	33,50	622109	32,70	624109	40	100	80	18	2000	900	1700	1700	

Heavy-duty PT brackets with hardened ball race grooves - Max. carrying capacity 800 daN









- 1) Top Plate: yellow galvanised steel plate
 2) Fork: yellow galvanised steel plate
 3) Ball Race Ring: yellow galvanised steel plate
 4) Dust Seal: dark green polyamide 6
 5) Swivel actions: double ball ring with grease lubrication
 6) Ball race: hardened carbon steel grooves
 7) King pin: steel screw, class 8.8 and stainless steel nut Available with rear adjustable brake

		(kg)		kg		(Kg)					0 0		(0+0)	4 km/h	
mm	mm	kg	COD.	kg	COD.	kg	COD.	mm	mm	mm	mm	mm	mm	daN	daN
200	50	5,80	627646 🔼	5,42	628656 📮	6,35	627246 📮	250	140x110	105x80	11	70	126	800	800

Options available to order:

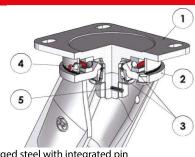




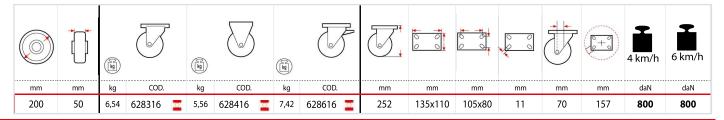
Electrowelded brackets EE MHD - Max. carrying capacity 800 daN







- 1) Plate: forged steel with integrated pin
- 2) Fork: deep-drawn legs electro-welded to the flange 3) Swivel actions: axial ball bearing and tapered roller bearing
- 4) Grease nipple
- 5) Anti-loosening system nut Available with adjustable total rear foot brake



Electrowelded brackets EE HD - Max. carrying capacity 1400 daN





- 1) Plate: forged steel with integrated pin 2) Fork: deep-drawn legs electro-welded to the flange 3) Swivel actions: axial ball bearing and tapered roller bearing
- 4) Grease nipple
- 5) Anti-loosening system nut Available with adjustable total rear foot brake

		(Kg)									0	0 0		(0+0)	4 km/h	6 km/h	
mm	mm	kg	COD.		kg	COD.	kg	COD.		mm	mm	mm	mm	mm	mm	daN	daN
200	80	13,10	628706	0	11,56	628806 🔼	13,98	628906	0	275	175x140	140x105	14,5	65	166	900	900
250	80	15,19	628708	0	13,60	628808 🍱	16,07	628908		320	175x140	140x105	14,5	74	166	1200	1200
300	80	18,31	628718	0	16,69	628818 📮	19,19	628918	O	360	175x140	140x105	14,5	81	166	1400	1400

Options available to order:





Directional lock for brackets EE MHD - EE HD - EEG MHD - EES MHD: see page 420



"TR-ROLL" POLYURETHANE WHEELS WITH CAST IRON CENTRE

Electrowelded brackets EE EHD - Max. carrying capacity 1700 daN



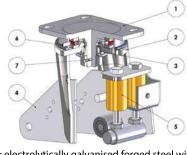


- Plate: forged steel with integrated pin
 Fork: deep-drawn legs electro-welded to the flange
 Swivel actions: axial ball bearing and tapered roller bearing
- 4) Grease nipple
- 5) Anti-loosening system nut
- Available with adjustable total rear foot brake

		(Name of the last							0 0		4 km/h	6 km/h	
mm	mm	kg	COD.	kg	COD.	mm	mm	mm	mm	mm	daN	daN	
400	100	49,55	628729	44,85	628829 🔼	475	250x200	210x160	19	95	1700	1700	

Electrowelded sprung-loaded brackets EES MHD - max carrying capacity 800 daN - damping up to 400 daN





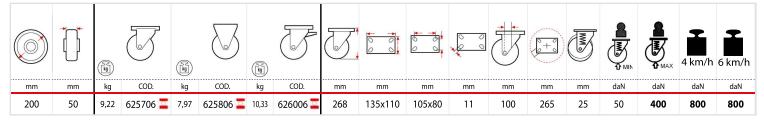
- 1) Top plate: electrolytically galvanised forged steel with integrated pin.
- 2) Main fork: deep-drawn legs electrowelded to the flange and electroliti-2) Main of the Carlot will be sectioned a different angle and decadly galvanised U-shaped component electrowelded to the legs.

 3) Swivel actions: axial ball bearing and tapered roller bearing

 4) spring-hinged plates: plates electrowelded to the axle

 5) Polyurethane springs

- 6) Grease nipple
- 7) Anti-loosening locknut system
- Available with adjustable front lock





Spring travel (mm): maximum difference in the total height of the group wheel + support depending on the spring



Initial tension (daN): in case of lighter loads than indicated, the bracket works with no damping



Spring tension (daN): in case of heavier loads than indicated, the bracket works with no damping

Options available to order:



Directional lock for brackets EE MHD - EE HD - EEG MHD - EES MHD: see page 420